

Argyll & Bute Performance Report Q2 - 1st July 2023- 30th September 2023



Working together for a safer Scotland



## Argyll & Bute Performance Report

### **Table of Contents**

Local Fire and Rescue Service Plan Priorities	3
Argyll & Bute Activity Summary	4
Domestic Safety - Accidental Dwelling Fires	5
Domestic Safety - Accidental Dwelling Fire Casualties	6
Unintentional Injury and Harm	7
Deliberate Fire Setting	8
Non-Domestic Fire Safety	9
Unwanted Fire Alarm Signals	10

# Local Fire and Rescue Service Plan Priorities

The Local Fire and Rescue Service Plan has been developed to set out the priorities and objectives within Argyll & Bute and allows our local authority partners to scrutinise the performance outcomes of these priorities. We will continue to work closely with our partners in Argyll & Bute to ensure that through targetting risks at a local level we are all "Working Together for a Safer Scotland."

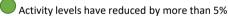
The plan has been developed to complement key partnership activity embedded across Argyll & Bute's Community Plan and associated Delivery and Thematic plans. Through partnership working we will seek to deliver continuous improvement in our performance and effective service delivery in our area of operations.

The Local Fire and Rescue Plan for Argyll & Bute identified six areas for demand reduction and is subject to regular monitoring and reporting through the Police & Fire and Rescue Committee. A summary of the priorities and current activity is detailed below with further detail and analysis contained within this performance report.

	Accidental Dwelling Fires	Accidental Dwelling Fire Casualties	Unintentional Injury and Harm	Deliberate Fire Setting	Non-Domestic Fire Safety	Unwanted Fire Alarm Signals
Cowal Ward	1	0	0	1	2	5
Dunoon Ward	2	0	0	1	1	4
Helensburgh and Lomond South Ward	2	0	2	1	0	1
Helensburgh Central Ward	4	0	1	2	0	8
Isle of Bute Ward	1	0	0	1	0	14
Kintyre and the Islands Ward	1	0	3	1	0	4
Lomond North Ward	3	0	2	1	1	1
Mid Argyll Ward	0	0	0	0	2	8
Oban North and Lorn Ward	0	0	3	0	1	7
Oban South and the Isles Ward	5	0	4	1	1	22
South Kintyre Ward	1	0	1	0	0	3
Total Incidents	20	0	16	9	8	77
Year on Year Change	1	▲ 0%	-50%	-50%	-20%	-58%
3 Year Average Change		-20%		-10%	-7%	-20%
5 Year Average Change	🔶 32%	<u> </u>	🔶 14%	🔶 12%	🔶 23%	🔶 11%

#### About the statistics within this report

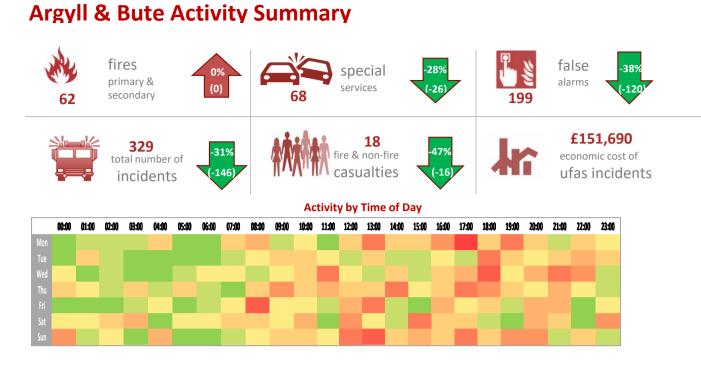
The activity totals and other statistics quoted within this report are published in the interests of transparency and opennes s. They are provisional in nature and subject to change as a result of ongoing quality assurance and review. Because all statist ics quoted are provisional there may be a difference in the period totals quoted in our reports after local publication which result from revisions or additions to the data in our systems. The Scottish Government publishes official statistics each year which allow for comparisons to be made over longer periods of time.

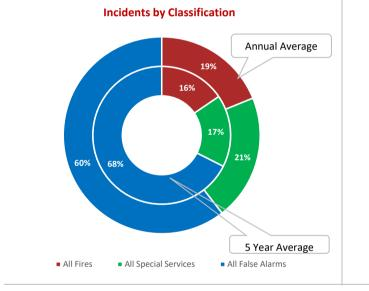




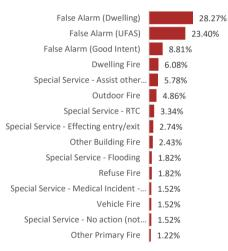
Activity levels have reduced by up to 5%

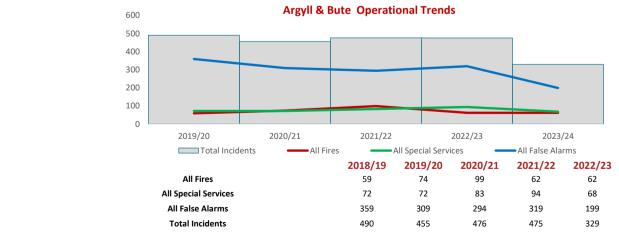
Activity levels have increased overall

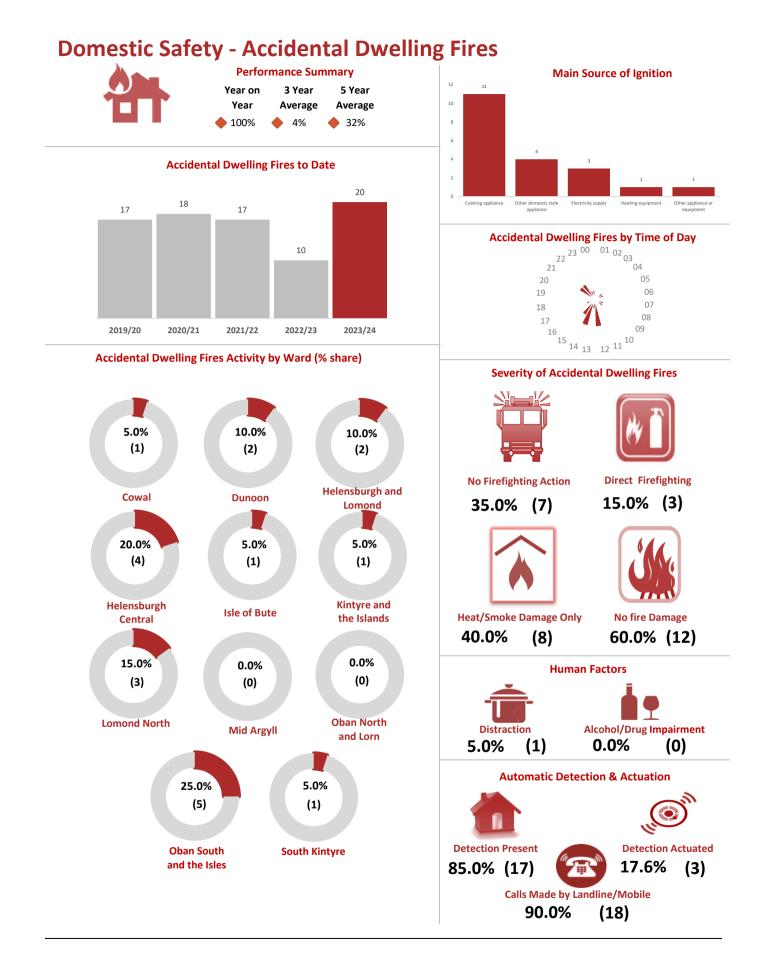


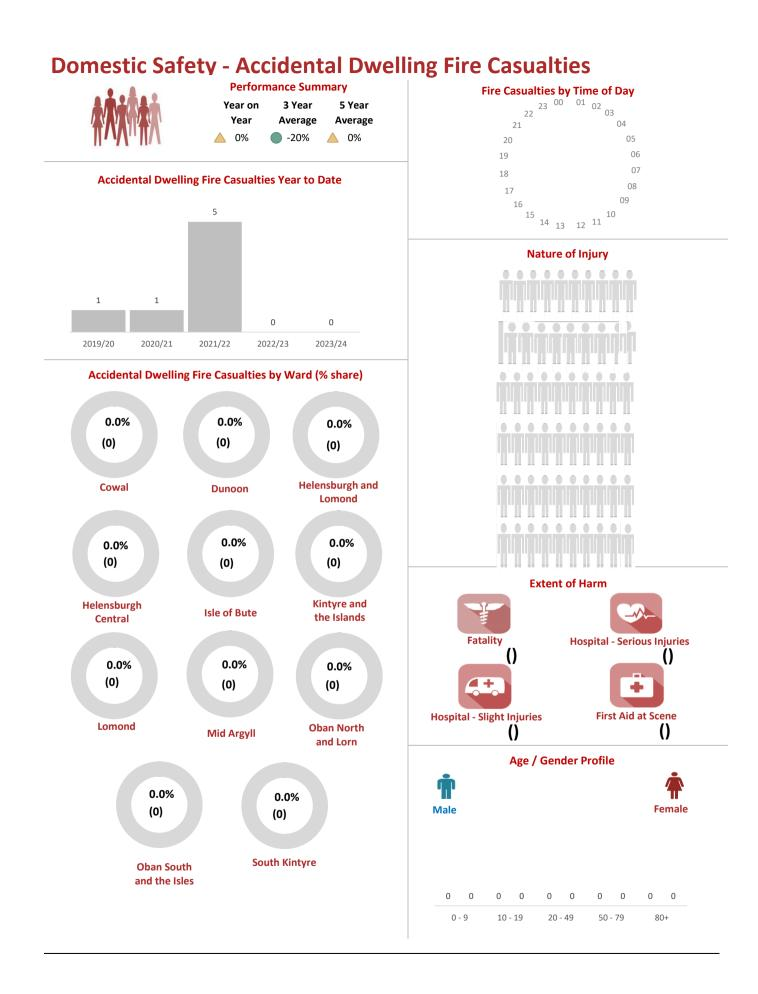


#### Top 15 Incident Types by % of Total Incidents













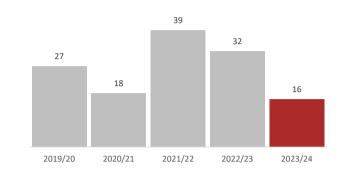
### Performance Summary Year on 3 Year 5 Year Year Average Average

<u>-2%</u>

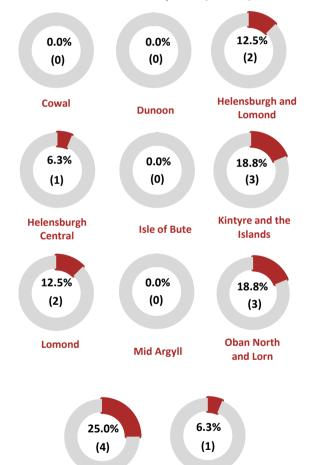
14%



-50%



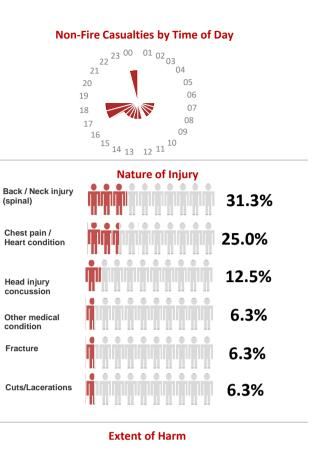
Non-Fire Casualties by Ward (% share)

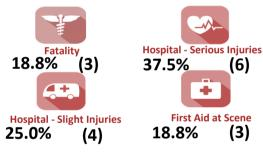


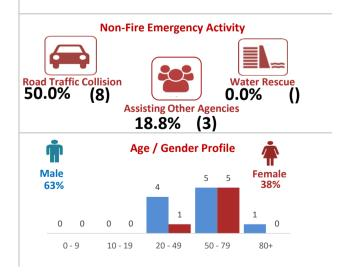
South Kintyre

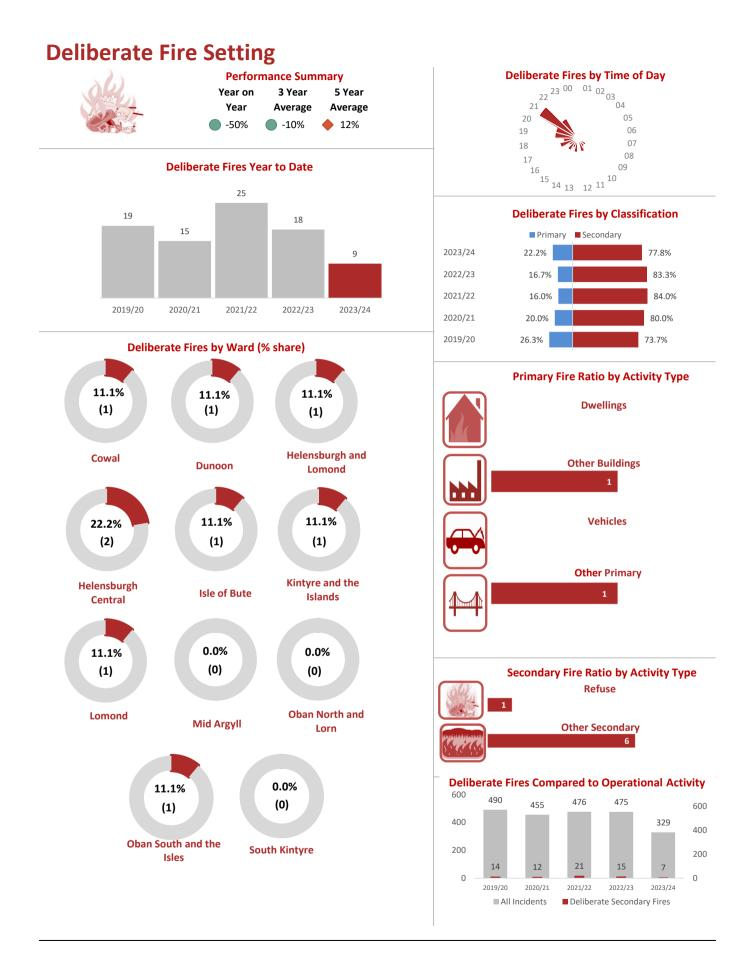
**Oban South and** 

the Isles









#### Scottish Fire and Rescue Service | Local Fire and Rescue Plan Progress Report for Argyll and Bute

